
# Premier Health Cancer Report to the Community 2014 2013 Statistical Review







## Table of Contents

Premier Health Cancer Institute Leadership
Premier Health Service Integration Leadership
Premier Health Oncology Committee Chairs
Premier Health Accomplishments
Premier Health8
Atrium Medical Center
Good Samaritan Hospital
Miami Valley Hospital
Upper Valley Hospital
Cancer Committee Members
Cancer Services Locations

#### Premier Health Cancer Institute

Welcome to the second edition of the system wide Oncology Annual Report for Premier Health. For many years each of the institutions that comprise Premier Health have maintained excellent, though largely independent, cancer programs. Through the efforts of the Premier Health Cancer Institute Council, we continue on our path of integration and collaboration to better meet the needs of the communities we serve.

The current health care environment is one of extremely rapid transition. Our knowledge and understating of malignant disorders and the available tools for fighting cancer are expanding at a tremendous pace. At the same time, our society is struggling with the enormous financial burden associated with technologically advanced health care. As a health care system, we are challenged with the task of providing excellent, technologically advanced care with significantly greater consistency and efficiency, thereby lowering cost and increasing value.

Recent advances in oncology have clearly demonstrated that cancer is not one disease, but rather a multitude of diseases with astounding variation and adaptability. The optimal approach to this situation requires multi-disciplinary collaboration to bring together an effective treatment team. This multi-faceted team provides the widest array of treatment options. A great deal of planning and careful navigation is required to move through this complex process in a timely and efficient manner.

The Premier Health Cancer Institute has combined the talents of numerous medical specialists, each with a passion for treating cancer. This collaboration resulted in a master plan: embracing the full spectrum of care, from prevention and screening, through diagnosis and staging, multi-disciplinary treatment, patient education, supportive care and survivorship. The plan includes enhanced services designed to facilitate early diagnosis, rapid access to care, and timely initiation of treatment. Patients on this complex journey will be accompanied by knowledgeable and caring nurse coordinators who facilitate access, provide education and enhance comfort every step of the way.

The Premier Health Cancer Institute is a comprehensive approach to wellness: optimizing cancer prevention strategies, early detection and rapid access to care. This highly coordinated process facilitates earlier treatment, produces fewer complications and leads to better outcomes with lower costs. Our patients receive this timely, advanced care delivered by a comprehensive care team located close to home.

In this time of rapid change, we are leading the way with innovation, leading the way with care.

#### Charles L. Bane, MD

Chair

Premier Health Cancer Institute



Charles L. Bane, MD

## Premier Health Leadership



Diane L. Pleiman

Premier Health is an innovative, comprehensive health care system, offering advanced technology and treatment options that are patient-focused. These advances, together with compassionate, individualized care, provide patients not only with hope, but also with improved outcomes.

Cancer is a complex disease, and it requires a multidisciplinary approach for effective treatment. Cancer care at Premier Health is comprised of surgeons, radiologists, oncologists, nurses, social workers, nutritionists, and a host of other professionals to treat the entire patient. Together, the specialized skills of these medical teams combine to meet the many needs of patients with cancer.

By continuously refining our system of care, advancing our services technologically, and prioritizing care on a personal level, we have steadily and efficiently improved our patient experience. As a result, we created the Premier Health Cancer Institute, a collaborative effort to bring together providers from across the system. We now can share and create best practices from within the organization, as well as outside our facilities.

The addition of leading-edge technology places Premier Health at the forefront of cancer care in our region. Digital breast tomosynthesis increases the detection of invasive breast cancers by 41 percent, and Premier Health is the first health system in the Dayton region to offer it. Navigational bronchoscopy advances the ability to do early, accurate diagnosis and treatment of lung lesions. Also, our lung cancer screening program provides high-risk individuals with a low-dose, CT lung scan to help identify lung cancer early enough to improve outcomes — and we offer it at the lowest cost in the region.

While these advances are essential to providing the best possible medical care, our efforts don't stop there. In order to deliver the utmost patient experience, we remain focused on our core values of respect, integrity, compassion, and excellence, for every person, every time: inpatients, outpatients, family members, hospital staffs, physicians, volunteers, and the communities we serve. Our teams are dedicated to reaching out, going into the community to provide education, screenings, information on treatment options, and more.

In a time of continuing changes in health care, Premier Health remains steadfast in leading the region with innovative, comprehensive, and compassionate care close to home.

## **Diane L. Pleiman, FACHE, MBA**Vice President, Service Integration Cancer Institute Premier Health

## Oncology Committee Chairs



Mark A. Marinella, MD Miami Valley Hospital



Gregory M. Rasp, MD Good Samaritan Hospital



Albert S. Malcolm, MD Atrium Medical Center



Ronald K. Setzkorn, MD Upper Valley Medical Center

Premier Health has taken an integrated, comprehensive

hospitals.

approach to oncology services. This brings together a collaboration for the four Premier Health hospitals and the committee chairs for the

#### **Premier Health**

## Accomplishments and Activities

The Premier Health Cancer Institute continues to provide integrated, multidisciplinary oncology care by strengthening its comprehensive, system-wide approach to service delivery. This is accomplished through the collaborative efforts of its cancer programs at Miami Valley Hospital, Good Samaritan Hospital, Atrium Medical Center, and Upper Valley Medical Center.



Premier Health offers lung cancer screening to detect lung cancer at its most treatable stage.

#### **Program Improvements**

Premier Health became the first health system in Dayton to offer digital breast tomosynthesis (DBT), the latest in mammography imaging, at all of its hospitals. DBT (or 3D mammography), creates thin sliced images of the breast tissue, providing a clear, three-dimensional image of the entire breast. This technology helps reduce overlapping breast tissue which is a significant limitation of traditional two-dimensional mammography. Studies show that 3D mammography can increase the detection of invasive breast cancers by 41 percent, while decreasing women recalled for additional imaging by 15 percent.

Atrium Medical Center, Miami Valley Hospital, and Upper Valley Medical Center joined Good Samaritan Hospital in offering navigational bronchoscopy. Navigational bronchoscopy combines advanced imaging techniques with electromagnetic navigation to help find and treat lesions anywhere in the lung. Small lesions or those in hard to reach areas

can be accessed to allow biopsy when needed for diagnosis. Lesions can be marked with high accuracy to allow surgical biopsy or targeted radiation therapy specifically to the site of tumor for treatment of cancers. This modality advances the ability to obtain early accurate diagnosis and treatment of lung lesions for patients.

In response to lung cancer being the third most common cancer and the leading cause of cancer death in the United States, Premier Health launched a lung cancer screening program to identify and screen those individuals at high risk for developing lung cancer. Screening criteria for the program are based on the NCCN guidelines, and those at high risk for disease are screened for eligibility. Individuals who qualify receive a low-dose CT scan at Premier Health facilities and imaging centers at the current low-cost, self-pay rate of \$79. A physician referral is required.

Miami Valley Hospital, Atrium Medical Center and Upper Valley Medical Center joined Good Samaritan Hospital in adding lung cancer coordinators at each hospital to streamline the process for lung cancer testing and care coordination. Lung Cancer Coordinators review imaging and pathology reports of newly diagnosed lung cancer cases, and monitor patients throughout their treatment. Coordinators are available to inpatients, outpatients, and their family members for education needs and support services. They also work closely with the treating physicians to keep the treatment plan on track.

Physicians and operational staff from across Premier joined together to create standard algorithms for breast, lung, and neuro-oncology. Based on feedback from each hospital, a unified step-by-step process of a patient's experience was identified from diagnosis through treatment to provide consistent care across the system.

In recognition of Skin Cancer Awareness Month, free skin cancer screenings were held system-wide. Screenings were offered through Premier Community Health and Wright State Physicians or a local dermatologist.

#### **Premier Health**

## Accomplishments and Activities

Miami Valley Hospital and Upper Valley Medical Center joined Good Samaritan Hospital and Atrium Medical Center in offering complementary and integrative therapies to help further meet the mind, body, and spiritual needs of our patients. Therapies across the system now include offerings such as nutrition counseling, yoga, massage, and exercise.

#### Research

Premier Health initiated automatic micro satellite instability testing on all specimens with invasive colorectal cancer under the age of 70. This testing identified patients who are at increased risk for colorectal, endometrial, ovarian, and several other less common cancers. Early identification of these patients allows for early screening, recommended intervention options, and appropriate management of patient care.


#### **Community Outreach**

In recognition of Breast Cancer Awareness Month, Premier Health held five Brake for Breakfast events throughout the region. This event, which started at Good Samaritan Hospital in 2009, raises awareness about the importance of annual mammography and early detection of breast cancer. This year, nearly 2,000 motorists stopped by one of the five locations to pick up a free breakfast and breast health information.

A system-wide Shine a Light on Lung Cancer event was held during Lung Cancer Awareness Month to bring awareness and to celebrate survivors and others touched by the disease. The event included presentations by physicians and a lung cancer survivor, as well as a "lighting" ceremony for those who have been impacted by lung cancer.

All hospitals participated in Premier Community Health's community needs assessment, which outlines cancer incidence rates in our region and identifies health disparities and barriers to care for patients. Each hospital works with Premier Community Health to select an identified barrier to care and develops an action plan to address it.

Premier Health continues to be a strong supporter of local cancer awareness events. Event support ranges from monetary to on-site educational offerings, with the purpose of raising awareness throughout the region. Events supported include Volley for the Cure, Relay for Life, high school and college cancer awareness games, and more. Through a partnership with the American Cancer Society, Premier offers programs such as Look Good Feel Better, Reach to Recovery, and Road to Recovery.





In 2013, Fidelity Health Care, a member of Premier Health, opened an Expressions of Hope Boutique in Miami Valley Hospital South's Comprehensive Cancer Center. This is Fidelity's second boutique - the first is located at Good Samaritan North Health Center. The boutiques feature certified mastectomy fitters, wigs, breast forms, specialty bras, compression garments, and more to help women with cancer look and feel their best.

#### **Hospital-Specific Accomplishments**

In addition to system-wide initiatives, each Premier hospital works closely with its Cancer Committee to establish goals, make program improvements, conduct quality studies, and participate in local activities and events. While each hospital's cancer program accomplishes many things, we would like to share a sample of two highlights in 2014 from each of them.

#### **Atrium Medical Center**

- Received grant from the Komen Foundation to be used for screening and diagnostic mammograms in the Women's Center by women in underserved areas.
- Received Joint Commission Breast Cancer recertification for its Breast Cancer Program.

#### **Good Samaritan Hospital**

- Reaccredited with Commendation by the Commission on Cancer, and will be eligible to receive the Outstanding Achievement Award for its cancer program.
- Obtained Breast Imaging Center of Excellence.

#### **Miami Valley Hospital**

- Transitioned Gynecological Oncology Group (GOG) clinical trials to Dayton Clinical Oncology Program (DCOP), and partnered with Wright State University Clinical Trials Research Alliance to have industry trials available to patients. Also provided additional staff in the clinical trials department to ensure patients and physicians have access to studies.
- Implemented an Oncology Complementary
   Therapy program, which includes therapies such as
   nutrition/cooking, massage, and oncology exercise
   and yoga. These therapies may help to lessen side
   effects of cancer treatment as well as add to the
   patients' overall wellbeing.

#### **Upper Valley Medical Center**

- Created process to initiate screening of patients to identify those with distress and psychosocial issues. Any identified needs were addressed with the patient in collaboration with the social worker, nurse, and physicians, as needed.
- Offered free weekly walk-in hereditary risk assessments and genetic counseling sessions to the community in October, to provide opportunities for risk screening and questions regarding hereditary breast and ovarian cancer susceptibility.

#### Cancer Program Practice Profile Reports (CP3R) for Breast, Colon and Rectal Cancers Diagnosed 2012

**Interpreting This Report:** The *estimated* performance rates shown below provides your cancer program with an indication of the proportion of breast and colorectal patients treated according to recognized standards of care by diagnosis year.

MEASURES	Pe AMC	rformance GSH	Rates 201 MVH	.2 UVMC
BREAST  Radiation therapy is administered within 1 year (365 days) of diagnosis for women under age 70 receiving breast conservation surgery for breast cancer. [BCS/RT]	92.9%	94.7%	90.5%	91.3%
Combination chemotherapy is considered or administered within 4 months (120 days) of diagnosis for women under 70 with AJCC T1cN0, or Stage IB-III hormone receptor negative breast cancer. [MAC]	80.0%	95.0%	95.5%	100.0%
Tamoxifen or third generation aromotase inhibitor is considered or administered within 1 year (365 days) of diagnosis for women with AJCC T1c, or Stage II or III ERA and/or PRA positive breast cancer. [HT]	85.4%	100.0%	93.0%	91.3%
COLON  Adjuvant chemotherapy is considered or administered within 4 months (120 days) of diagnosis for patients under the age of 80 with AJCC Stage III (lymph node positive) colon cancer.  [ACT]	75.0%	100.0%	90.9%	100.0%
At least 12 regional lymph nodes are removed and pathologically examined for resected colon cancer.  [12RLN]	94.1%	92.1%	96.7%	75.0%
R E C T U M Radiation therapy is considered or administered within 6 months (180 days) of diagnosis for patients under the age of 80 with clinical or pathologic AJCC T4N0M0 or Stage III receiving surgical resection for rectal cancer. [AdjRT]	100.0%	100.0%	75.0%	100.0%

Premier Health
Site Summary Table for New Cases 2013

SITE	GENDER AJCC STAGE GROUP										
	Total Cases	Male	Female	0	1	Ш	Ш	IV	None N/A	Unknown	% of Occurrence
Head and Neck											
Tongue	14	9	5	1	1	0	2	9	0	1	0.37%
Salivary Gland	6	6	0	0	1	1	1	3	0	0	0.16%
Floor of Mouth/Gum/Other	14	6	8	0	3	2	1	6	0	2	0.37%
Nasopharynx	3	3	0	0	0	1	0	1	0	1	0.08%
Tonsil	16	13	3	0	0	1	4	10	0	1	0.42%
Oropharynx	8	6	2	1	1	1	0	5	0	0	0.21%
Hypopharynx	3	2	1	0	0	0	2	1	0	0	0.08%
Digestive System											
Esophagus	41	35	6	1	8	8	15	8	0	1	1.07%
Stomach	38	26	12	0	9	5	10	14	0	0	0.99%
Small Intestine	20	10	10	0	1	8	5	4	0	2	0.52%
Colon	227	106	121	10	47	64	49	56	0	1	5.93%
Rectosigmoid Junction	16	7	9	0	8	3	3	2	0	0	0.42%
Rectum	62	42	20	0	17	16	18	8	1	2	1.62%
Anus/Anal Canal/Anorectum	14	7	7	0	0	8	4	0	0	2	0.37%
Liver	52	40	12	0	15	4	8	12	4	9	1.36%
Intrahepatic Bile Duct	14	10	4	0	2	1	0	9	1	1	0.37%
Gallbladder	14	6	8	0	0	0	6	7	0	1	0.37%
Other Biliary	12	6	6	0	1	5	1	3	0	2	0.31%
Pancreas	98	50	48	0	12	23	9	48	0	6	2.56%
Retroperitoneum	1	0	1	0	1	0	0	0	0	0	0.03%
Peritoneum/Omentum/Mesentery	6	0	6	0	0	0	4	2	0	0	0.16%
Respiratory System											
Nose/Nasal Cavity/Middle Ear	1	0	1	0	0	0	0	1	0	0	0.03%
Larynx	37	28	9	0	15	4	5	9	0	4	0.97%
Lung/Bronchus	686	363	323	3	136	54	186	303	0	4	17.92%
Trachea/Mediastinum/Other	3	3	0	0	1	0	0	1	1	0	0.08%
Bones and Joints	4	4	0	0	3	0	0	1	0	0	0.10%
Soft Tissue Including Heart	34	16	18	0	13	6	7	2	0	6	0.89%
Skin											
Melanoma	139	83	56	37	56	16	7	14	0	9	3.63%
Other Non-Epithelial Skin	14	9	5	0	5	0	3	2	3	1	0.37%
Breast	706	3	703	113	310	165	74	36	2	6	18.44%

**Premier Health** 

SITE		GEN	NDER			AJ	CC STAGI	GROU	Р		
	Total Cases	Male	Female	0	1	Ш	Ш	IV	None N/A	Unknown	% of Occurrence
Female Genital System											
Cervix	34	0	34	0	10	12	5	5	0	2	0.89%
Corpus & Uterus	142	0	142	1	91	10	24	9	1	6	3.71%
Ovary	59	0	59	0	10	7	12	27	0	3	1.54%
Vagina	2	0	2	0	1	0	0	1	0	0	0.05%
Vulva	14	0	14	2	5	1	3	1	0	2	0.37%
Other Female Genital Organs	3	0	3	1	1	0	1	0	0	0	0.08%
Male Genital System											
Prostate	398	398	0	0	76	231	53	34	0	4	10.40%
Testis	14	14	0	0	8	2	3	0	1	0	0.37%
Penis	3	3	0	1	1	1	0	0	0	0	0.08%
Other Male Genital Organs	1	1	0	0	0	1	0	0	0	0	0.03%
Urinary System											
Bladder	160	124	36	86	27	20	11	11	0	5	4.18%
Kidney/Renal Pelvis	185	102	83	3	114	9	24	26	0	9	4.83%
Ureter	10	5	5	1	1	2	3	2	0	1	0.26%
Other Urinary Organs	2	1	1	0	0	0	0	0	2	0	0.05%
Brain and CNS											
Brain	68	35	33	0	0	0	0	0	68	0	1.78%
Cranial Nerves/Other Nervous System		21	31	0	0	0	0	0	52	0	1.36%
Endocrine											
Thyroid	55	10	45	0	38	6	6	3	0	2	1.44%
Other Endocrine including Thymus	25	16	9	0	0	0	0	0	25	0	0.65%
	23	10	,	Ū	Ū	· ·	Ü	Ů	23	Ü	0.0370
Lymphoma			_	_	_	_	_	_	_	_	
Hodgkin's	10	4	6	0	2	3	4	0	0	1	0.26%
Non-Hodgkin's	120	58	62	0	24	17	22	50	1	6	3.13%
Myeloma	37	23	14	0	0	0	0	0	37	0	0.97%
Leukemia											
Acute Lymphocytic Leukemia	4	2	2	0	0	0	0	0	4	0	0.10%
Chronic Lymphocytic Leukemia	7	4	3	0	0	0	0	0	7	0	0.18%
Other Lymphocytic Leukemia	1	1	0	0	0	0	0	0	1	0	0.03%
Acute Myeloid Leukemia	21	9	12	0	0	0	0	0	21	0	0.55%
Chronic Myeloid Leukemia	7	5	2	0	0	0	0	0	7	0	0.18%
Other Leukemia	5	5	0	0	0	0	0	0	5	0	0.13%
Mesothelioma/Kaposi Sarcoma											
Mesothelioma	10	8	2	0	2	1	3	1	3	0	0.26%
Kaposi Sarcoma	1	1	0	0	0	0	0	0	1	0	0.03%
Miscellaneous	75	40	35	0	0	0	0	0	75	0	1.96%
Total:	3828	1789	2039	261	1077	719	598	747	323	103	100%

#### **Atrium Medical Center**

SITE		GE	NDER			AJ	CC STAGI	E GROL	IP		
	Total Cases	Male	Female	0	1	П	Ш	IV	None N/A	Unknown	% of Occurrence
Head and Neck											
Tongue	1	1	0	0	0	0	0	1	0	0	0.22%
Floor of Mouth/Gum/Other	1	1	0	0	1	0	0	0	0	0	0.22%
Tonsil	3	3	0	0	0	1	1	1	0	0	0.65%
Oropharynx	1	1	0	0	0	0	0	1	0	0	0.22%
Hypopharynx	1	1	0	0	0	0	0	1	0	0	0.22%
Digestive System											
Esophagus	2	2	0	0	0	1	1	0	0	0	0.43%
Stomach	3	1	2	0	0	1	0	2	0	0	0.65%
Small Intestine	3	3	0	0	0	1	1	0	0	1	0.65%
Colon	34	17	17	1	10	8	9	6	0	0	7.36%
Rectosigmoid Junction	2	1	1	0	1	0	1	0	0	0	0.43%
Rectum	9	3	6	0	4	2	2	1	0	0	1.95%
Liver	2	1	1	0	0	0	0	0	2	0	0.43%
Intrahepatic Bile Duct	2	2	0	0	0	0	0	1	1	0	0.43%
Gallbladder	2	0	2	0	0	0	0	1	0	1	0.43%
Pancreas	12	9	3	0	0	2	1	9	0	0	2.60%
Respiratory System											
Larynx	6	5	1	0	2	0	0	4	0	0	1.30%
Lung/Bronchus	99	57	42	0	16	11	31	39	0	2	21.43%
Trachea/Mediastinum/Other	1	1	0	0	0	0	0	1	0	0	0.22%
Bones and Joints	1	1	0	0	1	0	0	0	0	0	0.22%
Soft Tissue Including Heart	1	1	0	0	0	0	0	0	0	1	0.22%
Skin											
Melanoma	7	3	4	0	1	2	2	2	0	0	1.52%
Breast	89	0	89	13	36	28	8	3	0	1	19.26%

#### **Atrium Medical Center**

SITE		GEN	NDER			AJ	CC STAGE	GROU	IP		
	Total Cases	Male	Female	0	1	П	Ш	IV	None N/A	Unknown	% of Occurrence
Female Genital System											
Cervix	3	0	3	0	0	2	1	0	0	0	0.65%
Corpus & Uterus	16	0	16	1	6	1	3	2	0	3	3.46%
Ovary	8	0	8	0	1	0	0	7	0	0	1.73%
Vulva	1	0	1	0	0	0	1	0	0	0	0.22%
Male Genital System											
Prostate	43	43	0	0	8	25	6	1	0	3	9.31%
Testis	1	1	0	0	1	0	0	0	0	0	0.22%
Urinary System											
Bladder	14	8	6	7	1	0	3	2	0	1	3.03%
Kidney/Renal Pelvis	25	14	11	2	14	1	2	4	0	2	5.41%
Ureter	3	2	1	0	0	2	1	0	0	0	0.65%
Other Urinary Organs	1	1	0	0	0	0	0	0	1	0	0.22%
Brain and CNS											
Brain	9	2	7	0	0	0	0	0	9	0	1.95%
Endocrine											
Thyroid	4	1	3	0	2	0	1	1	0	0	0.87%
Other Endocrine including Thymus	4	1	3	0	0	0	0	0	4	0	0.87%
Lymphoma											
Non-Hodgkin's	13	4	9	0	3	2	4	1	0	3	2.81%
Myeloma	5	4	1	0	0	0	0	0	5	0	1.08%
Leukemia											
Acute Lymphocytic Leukemia	1	0	1	0	0	0	0	0	1	0	0.22%
Chronic Lymphocytic Leukemia	2	0	2	0	0	0	0	0	2	0	0.22%
Other Lymphocytic Leukemia	1	1	0	0	0	0	0	0	1	0	0.43%
Acute Myeloid Leukemia	4	2	2	0	0	0	0	0	4	0	0.87%
Chronic Myeloid Leukemia	2	2	0	0	0	0	0	0	2	0	0.43%
Mesothelioma	1	1	0	0	0	0	0	0	1	0	0.22%
Miscellaneous	19	12	7	0	0	0	0	0	19	0	4.11%
Total:	462	213	249	24	108	90	79	91	52	18	100%

## **Good Samaritan Hospital**

SITE		GEN	NDER			AJ	P				
	Total Cases	Male	Female	0	1	П	Ш	IV	None N/A	Unknown	% of Occurrence
Head and Neck											
Tongue	2	1	1	0	0	0	0	2	0	0	0.18%
Salivary Gland	3	3	0	0	0	0	0	3	0	0	0.27%
Floor of Mouth/Gum/Other	4	0	4	0	0	0	1	3	0	0	0.36%
Nasopharynx	1	1	0	0	0	1	0	0	0	0	0.09%
Tonsil	3	2	1	0	0	0	0	3	0	0	0.27%
Oropharynx	2	2	0	0	0	0	0	2	0	0	0.18%
Digestive System											
Esophagus	15	13	2	0	2	3	5	5	0	0	1.34%
Stomach	13	11	2	0	3	1	5	4	0	0	1.16%
Small Intestine	2	1	1	0	0	1	1	0	0	0	0.18%
Colon	57	31	26	2	13	19	11	12	0	0	5.09%
Rectosigmoid Junction	5	2	3	0	2	1	1	1	0	0	0.45%
Rectum	18	10	8	0	3	1	9	4	0	1	1.61%
Anus/Anal Canal/Anorectum	6	4	2	0	0	3	2	0	0	1	0.54%
Liver	13	10	3	0	4	1	4	4	0	0	1.16%
Intrahepatic Bile Duct	5	3	2	0	1	1	0	3	0	0	0.45%
Gallbladder	7	3	4	0	0	0	4	3	0	0	0.63%
Other Biliary	4	2	2	0	0	3	0	1	0	0	0.36%
Pancreas	26	12	14	0	2	8	1	11	0	4	2.32%
Peritoneum/Omentum/Mesentery	2	0	2	0	0	0	2	0	0	0	0.18%
Respiratory System											
Larynx	16	12	4	0	10	2	2	2	0	0	1.43%
Lung/Bronchus	237	124	113	2	53	17	69	96	0	0	21.16%
Soft Tissue Including Heart	4	1	3	0	2	1	1	0	0	0	0.36%
Skin											
Melanoma	12	7	5	4	3	1	0	4	0	0	1.07%
Other Non-Epithelial Skin	5	5	0	0	3	0	0	1	1	0	0.45%
Breast	255	1	254	40	114	55	31	14	0	1	22.77%

## **Good Samaritan Hospital**

SITE		GEN	NDER			AJ	CC STAGE	GROU	IP .		
	Total Cases	Male	Female	0	1	П	Ш	IV	None N/A	Unknown	% of Occurrence
Female Genital System											
Cervix	6	0	6	0	0	3	1	2	0	0	0.54%
Corpus & Uterus	22	0	22	0	14	1	4	3	0	0	1.96%
Ovary	7	0	7	0	0	1	2	4	0	0	0.63%
Vagina	1	0	1	0	1	0	0	0	0	0	0.09%
Vulva	2	0	2	0	1	0	1	0	0	0	0.18%
Male Genital System											
Prostate	129	129	0	0	31	79	11	8	0	0	11.52%
Testis	7	7	0	0	2	1	3	0	1	0	0.63%
Urinary System											
Bladder	66	50	16	38	13	7	3	4	0	1	5.89%
Kidney/Renal Pelvis	21	11	10	0	14	2	2	3	0	0	1.88%
Ureter	3	2	1	1	0	0	1	0	0	1	0.27%
Brain and CNS											
Brain	11	7	4	0	0	0	0	0	11	0	0.98%
Cranial Nerves/Other Nervous System	19	8	11	0	0	0	0	0	19	0	1.70%
Endocrine											
Thyroid	1	0	1	0	0	0	0	1	0	0	0.09%
Other Endocrine including Thymus	8	5	3	0	0	0	0	0	8	0	0.71%
Lymphoma											
Hodgkin's	3	2	1	0	1	0	2	0	0	0	0.27%
Non-Hodgkin's	40	17	23	0	8	7	4	20	1	0	3.57%
Myeloma	11	7	4	0	0	0	0	0	11	0	0.98%
Leukemia											
Chronic Lymphocytic Leukemia	3	3	0	0	0	0	0	0	3	0	0.27%
Acute Myeloid Leukemia	8	2	6	0	0	0	0	0	8	0	0.71%
Chronic Myeloid Leukemia	3	2	1	0	0	0	0	0	3	0	0.27%
Mesothelioma	5	3	2	0	1	1	2	1	0	0	0.45%
Miscellaneous	27	13	14	0	0	0	0	0	27	0	2.41%
Total:	1120	529	591	87	301	221	185	224	93	9	100%

## Miami Valley Hospital

SITE		GE	NDER			AJ	CC STAG	E GROU	IP				
	Total Cases	Male	Female	0	1	Ш	III	IV	None N/A	Unknown	% of Occurrence		
Head and Neck													
Tongue	10	6	4	1	1	0	2	5	0	1	0.51%		
Salivary Gland	3	3	0	0	1	1	1	0	0	0	0.15%		
Floor of Mouth/Gum/Other	9	5	4	0	2	2	0	3	0	2	0.46%		
Nasopharynx	2	2	0	0	0	0	0	1	0	1	0.10%		
Tonsil	6	5	1	0	0	0	2	3	0	1	0.30%		
Oropharynx	3	2	1	0	1	0	0	2	0	0	0.15%		
Hypopharynx	2	1	1	0	0	0	2	0	0	0	0.10%		
Digestive System													
Esophagus	20	16	4	1	4	4	8	2	0	1	1.01%		
Stomach	21	14	7	0	6	3	5	7	0	0	1.06%		
Small Intestine	13	5	8	0	0	5	3	4	0	1	0.66%		
Colon	111	49	62	6	18	28	26	32	0	1	5.62%		
Rectosigmoid Junction	5	2	3	0	2	2	0	1	0	0	0.25%		
Rectum	24	19	5	0	5	10	4	3	1	1	1.22%		
Anus/Anal Canal/Anorectum	6	2	4	0	0	3	2	0	0	1	0.30%		
Liver	33	26	7	0	10	3	4	6	1	9	1.67%		
Intrahepatic Bile Duct	7	5	2	0	1	0	0	5	0	1	0.35%		
Gallbladder	5	3	2	0	0	0	2	3	0	0	0.25%		
Other Biliary	8	4	4	0	1	2	1	2	0	2	0.41%		
Pancreas	55	25	30	0	10	13	7	24	0	1	2.79%		
Retroperitoneum	1	0	1	0	1	0	0	0	0	0	0.05%		
Peritoneum/Omentum/Mesentery	4	0	4	0	0	0	2	2	0	0	0.20%		
Respiratory System													
Nose/Nasal Cavity/Middle Ear	1	0	1	0	0	0	0	1	0	0	0.05%		
Larynx	9	8	1	0	2	1	0	2	0	4	0.46%		
Lung/Bronchus	283	145	138	0	60	22	67	132	0	2	14.34%		
Trachea/Mediastinum/Other	2	2	0	0	1	0	0	0	1	0	0.10%		
Bones and Joints	3	3	0	0	2	0	0	1	0	0	0.15%		
Soft Tissue Including Heart	28	13	15	0	11	5	5	2	0	5	1.42%		
Skin													
Melanoma	118	71	47	33	52	11	5	8	0	9	5.98%		
Other Non-Epithelial Skin	8	4	4	0	2	0	2	1	2	1	0.41%		
Breast	294	2	292	52	127	67	27	16	1	4	14.89%		

## Miami Valley Hospital

Total Cases	
Cervix         22         0         22         0         9         6         3         3         0         1           Corpus & Uterus         98         0         98         0         70         6         14         4         1         3           Ovary         43         0         43         0         8         6         10         16         0         3           Vagina         1         0         1         0         0         0         0         1         0         0           Vulva         11         0         11         2         4         1         1         1         0         2           Other Female Genital Organs         3         0         3         1         1         0         1         0         0         0           Male Genital System         208         208         0         0         32         117         36         22         0         1           Testis         6         6         0         0         5         1         0         0         0         0           Penis         3         3         3         0 <t< th=""><th>Occurrence</th></t<>	Occurrence
Corpus & Uterus         98         0         98         0         70         6         14         4         1         3           Ovary         43         0         43         0         8         6         10         16         0         3           Vagina         1         0         1         0         0         0         0         1         0         0           Vulva         11         0         11         2         4         1         1         1         0         2           Other Female Genital Organs         3         0         3         1         1         0         1         0         0         0           Male Genital System         0         0         32         117         36         22         0         1           Penis         6         6         0         0         5         1         0         0         0           Penis         3         3         0         1         1         1         0         0         0         0           Other Male Genital Organs         1         1         0         0         0         1         0 <td></td>	
Ovary       43       0       43       0       8       6       10       16       0       3         Vagina       1       0       1       0       0       0       0       1       0       0         Vulva       11       0       11       2       4       1       1       1       0       2         Other Female Genital Organs       3       0       3       1       1       0       1       0       0       0         Male Genital System       208       208       0       0       32       117       36       22       0       1         Testis       6       6       6       0       0       5       1       0       0       0       0         Penis       3       3       0       1       1       1       0	1.11%
Vagina       1       0       1       0       0       0       0       1       0       0         Vulva       11       0       11       2       4       1       1       1       0       2         Other Female Genital Organs       3       0       3       1       1       0       1       0       0       0         Male Genital System         Prostate       208       208       0       0       32       117       36       22       0       1         Testis       6       6       6       0       0       5       1       0       0       0       0         Penis       3       3       0       1       1       1       0       0       0       0       0       0       0       0         Other Male Genital Organs       1       1       0	4.96%
Vulva         11         0         11         2         4         1         1         1         0         2           Other Female Genital Organs         3         0         3         1         1         0         1         0         0         0           Male Genital System           Prostate         208         208         0         0         32         117         36         22         0         1           Testis         6         6         0         0         5         1         0         0         0         0           Penis         3         3         0         1         1         1         0 </td <td>2.18%</td>	2.18%
Other Female Genital Organs         3         0         3         1         1         0         1         0         0         0           Male Genital System         Prostate         208         208         0         0         32         117         36         22         0         1           Testis         6         6         0         0         5         1         0         0         0           Penis         3         3         0         1         1         1         0 <td>0.05%</td>	0.05%
Male Genital System         Prostate       208       208       0       0       32       117       36       22       0       1         Testis       6       6       0       0       5       1       0       0       0       0         Penis       3       3       0       1       1       1       0 <t< td=""><td>0.56%</td></t<>	0.56%
Prostate         208         208         0         0         32         117         36         22         0         1           Testis         6         6         6         0         0         5         1         0         0         0           Penis         3         3         0         1         1         1         0         1         0         0         0 </td <td>0.15%</td>	0.15%
Testis       6       6       0       0       5       1       0       0       0       0         Penis       3       3       0       1       1       1       0 <t< td=""><td></td></t<>	
Penis       3       3       0       1       1       1       0       0       0       0         Other Male Genital Organs       1       1       0       0       0       1       0       0       0       0       0         Urinary System       Bladder       75       63       12       39       13       11       5       5       0       2         Kidney/Renal Pelvis       137       76       61       1       84       6       20       19       0       7	10.54%
Other Male Genital Organs       1       1       0       0       0       1       0<	0.30%
Urinary System         Bladder       75       63       12       39       13       11       5       5       0       2         Kidney/Renal Pelvis       137       76       61       1       84       6       20       19       0       7	0.15%
Bladder       75       63       12       39       13       11       5       5       0       2         Kidney/Renal Pelvis       137       76       61       1       84       6       20       19       0       7	0.05%
Bladder       75       63       12       39       13       11       5       5       0       2         Kidney/Renal Pelvis       137       76       61       1       84       6       20       19       0       7	
	3.80%
	6.94%
Ureter 4 1 3 0 1 0 1 2 0 0	0.20%
Other Urinary Organs 1 0 1 0 0 0 0 1 0	0.05%
Brain and CNS	
Brain 44 22 22 0 0 0 0 44 0	2.23%
Cranial Nerves/Other Nervous System 33 13 20 0 0 0 0 33 0	1.67%
	1.0770
Endocrine The idea of the control of	2 2204
Thyroid 44 8 36 0 31 5 5 1 0 2	2.23%
Other Endocrine including Thymus 13 10 3 0 0 0 0 0 13 0	0.66%
Lymphoma	
Hodgkin's 7 2 5 0 1 3 2 0 0 1	0.35%
Non-Hodgkin's 53 32 21 0 8 6 12 25 0 2	2.68%
Myeloma 21 12 9 0 0 0 0 0 21 0	1.06%
Leukemia	
Acute Lymphocytic Leukemia 3 2 1 0 0 0 0 3 0	0.15%
Chronic Lymphocytic Leukemia 2 1 1 0 0 0 0 0 2 0	0.10%
Acute Myeloid Leukemia 8 4 4 0 0 0 0 0 8 0	0.41%
Chronic Myeloid Leukemia 2 1 1 0 0 0 0 0 2 0	0.10%
Other Leukemia 5 5 0 0 0 0 0 5 0	0.25%
Mesothelioma/Kaposi Sarcoma	
Mesothelioma 2 2 0 0 1 0 1 0 0 0	0.10%
Kaposi Sarcoma 1 1 0 0 0 0 0 0 1 0	0.05%
Miscellaneous 29 15 14 0 0 0 0 29 0	
Total: 1974 930 1044 137 589 352 288 367 169 72	1.47%

## **Upper Valley Medical Center**

SITE		GEI	NDER			AJ					
	Total Cases	Male	Female	0	1	II	Ш	IV	None N/A	Unknown	% of Occurrence
Head and Neck											
Tongue	1	1	0	0	0	0	0	1	0	0	0.37%
Tonsil	4	3	1	0	0	0	1	3	0	0	1.47%
Oropharynx	2	1	1	1	0	1	0	0	0	0	0.74%
Digestive System											
Esophagus	4	4	0	0	2	0	1	1	0	0	1.47%
Stomach	1	0	1	0	0	0	0	1	0	0	0.37%
Small Intestine	2	1	1	0	1	1	0	0	0	0	0.74%
Colon	25	9	16	1	6	9	3	6	0	0	9.19%
Rectosigmoid Junction	4	2	2	0	3	0	1	0	0	0	1.47%
Rectum	11	10	1	0	5	3	3	0	0	0	4.04%
Anus/Anal Canal/Anorectum	2	1	1	0	0	2	0	0	0	0	0.74%
Liver	4	3	1	0	1	0	0	2	1	0	1.47%
Pancreas	5	4	1	0	0	0	0	4	0	1	1.84%
Respiratory System											
Larynx	6	3	3	0	1	1	3	1	0	0	2.21%
Lung/Bronchus	67	37	30	1	7	4	19	36	0	0	24.63%
Soft Tissue Including Heart	1	1	0	0	0	0	1	0	0	0	0.37%
Skin											
Melanoma	2	2	0	0	0	2	0	0	0	0	0.74%
Other Non-Epithelial Skin	1	0	1	0	0	0	1	0	0	0	0.37%
Breast	68	0	68	8	33	15	8	3	1	0	25.00%

## **Upper Valley Medical Center**

SITE		GE	NDER								
	Total Cases	Male	Female	0	1	II	Ш	IV	None N/A	Unknown	% of Occurrence
Female Genital System											
Cervix	3	0	3	0	1	1	0	0	0	1	1.10%
Corpus & Uterus	6	0	6	0	1	2	3	0	0	0	2.21%
Ovary	1	0	1	0	1	0	0	0	0	0	0.37%
Male Genital System											
Prostate	18	18	0	0	5	10	0	3	0	0	6.62%
Urinary System											
Bladder	5	3	2	2	0	2	0	0	0	1	1.84%
Kidney/Renal Pelvis	2	1	1	0	2	0	0	0	0	0	0.74%
Brain and CNS											
Brain	4	4	0	0	0	0	0	0	4	0	1.47%
Endocrine											
Thyroid	6	1	5	0	5	1	0	0	0	0	2.21%
Lymphoma											
Non-Hodgkin's	14	5	9	0	5	2	2	4	0	1	5.15%
Leukemia											
Acute Myeloid Leukemia	1	1	0	0	0	0	0	0	1	0	0.37%
Mesothelioma	2	2	0	0	0	0	0	0	2	0	0.74%
Total:	272	117	155	13	79	56	46	65	9	4	100%

#### Cancer Committee Members

**Atrium Medical Center** 

Albert Malcolm, MD, Chair

Medical Oncology

**Donna Banks** 

Vice President of Operations

Emilee Bird, RN, MSN, CNS

Medical Oncology CNS

Michael Bonar, MD

Pathology

Lisa Boster

Cancer Registry

Mary Ellen Broadstone-Gaeke, MD

Medical Oncology

Judith Burichin, MD

OB/GYN

K. Chris Chung, MD

Radiology

Caitlin Conaway, MSN, RN

Research/Clinical Trials

**Melissa Cottman** 

**Imaging Manager** 

Mark Curtis, MSN, CNS-BC, ACHPN, LMT

Palliative Services

**Linda Duplechian** 

Nursing Leader

Monica DuShane, MSW, LSW

Outpatient Oncology Social Worker

Karen Feldmeyer, MSA, RD, LD

Patient Services Manager

Nutrition Services

Sandy Fletcher, BSN, RN, OCN, CCRP

Research/Clinical Trials

Debbie Gibson, BSN, RN, OCN

Compton Infusion Center, Manager

E. Ronald Hale, MD, MPH

Radiation Oncology

**Pauline Hamblin** 

4-North Nursing

Hugh Hawkins, MD

Radiology

**Stephanie Hisey** 

4-North Nursing

Dan Hummel, RPh

Pharmacy

Prasad Kudalkar, MD

Medical Oncology

Gloria McIntosh

Cancer Registry

David Miller, MD

Urology

Stephen Moore, MD

Pulmonology

Beth Mullins, RHIT, CCS, CTR

Medical Records Manager

**Deborah Niese** 

American Cancer Society

**Health Promotions** 

Marilyn Noll, MT(ASCP)

Director of Outpatient and Ambulatory Services

**Mary Noll** 

Radiation Oncology Manager

Debra Padgett, RN, BSN, MS

Director of Nursing 4 North and 4 South

Alan Prok, MD

Pathology

Nancy Ray

Rehabilitation/Lymphedema Services

Jean Reed

Quality Improvement Specialist

Coordinator

Carol Roberts, MS, RN

Director, Quality Innovation

Phyllis Rudokas, BS, RN, OCN, CCRP

Breast Care Coordinator

Christopher Schneider, MD

**General Surgery** 

Rhonda Seidenschmidt

Medical Imaging Director

Karla Shearer, MSN, ANP-BC

Palliative Services

Jules Sherman, DO

Palliative Medicine

Cheryl Skinner, MD

Medical Oncology

...ca.ca. 0...co.o<sub>D</sub>

Ryan Steinmetz, MD Radiation Oncology

Nandagopal Vrindavanam, MD

Medical Oncology

**Good Samaritan Hospital** 

Gregory Rasp, MD, Chair

Radiation Oncologist

Anita Adams, MBA, RCP

Vice President, Operations

Ejaz Ahmad, MD

Medical Director, Laboratory Services

Patrick Allan, MD

Pulmonologist

Diane Anderson, DO

Radiologist, Co-Medical Director

Samaritan Breast Center

Charles Bane, MD

Medical Oncologist & Medical Director,

Oncology Services

Faith Callif-Daley, M.S.

Certified Genetic Counselor

Michelle DeGroat, MD

**General Surgery** 

Howard Gross, MD

Medical Oncologist

John Haluschak, MD

Medical Oncologist

Dianah Hurd, CTR

Oncology Data Services

Connie Ickes, LISW-S

Oncology Social Worker

Shamim Jilani, MD

Medical Oncologist

Bobbie Martin, MS, RN

Director, Oncology Services

Brenda McCracken, BS, CTR

Team Leader, Oncology Data Services

Rebecca Paessun, MD

Radiation Oncologist

Theodore Payne, MD

Radiologist

Katherine Peyton, RN, OCN

Clinical Trials Research Nurse

Jeffrey Rogers, MD

Pathologist

Emily Townsend, BSN, RN, OCN

Team Leader, Infusion Services

Theresa Walchner

Physical Therapist, Rehab

#### Cancer Committee Members

Lisa White, Nurse Practitioner

Palliative Care

Melissa Wright, BSN, RN

Coordinator, Quality Peer Review

Jennifer Wu, MD

**General Surgery** 

**Miami Valley Hospital** 

Mark Marinella, MD, Chair

Medical Oncologist

Mark Anstadt, MD

Thoracic Cardiovascular Surgery

Rebecca Balaj, MD

Pathology

Deborah Bentley, MSN, CNP

Palliative Care

Jane Boerger, RN, BSN

Clinical Trials Research Nurse

Rick Brittain, MD

Interventional Radiology

Kelly Brown, RN

Educator-Oncology Units

**Walter Burnell** 

Community Outreach

Douglas Ditzel, MD

**Radiation Oncologist** 

Pam Engle, RHIT, CTR

Administrative Coordinator **Oncology Information Center** 

E. Ronald Hale, MPH, MD

Radiation Oncologist

Minia Hellan, MD

Surgical Oncologist

Kellye Jackson, RN, BSN

Nurse Manager,

Inpatient Medical Oncology

H. Stanley Jenkins, MD

Cancer Liaison & Medical Director Integrative Care Management

Shannon Kauffman, MD

Interventional Radiologist

CJ Kostecka, RN, BSN, MHA

Director of Nursing - Oncology

Jennifer Masny-Bushman, MSW, LISW

Medical Social Worker

Elena Mikalauskas, MS, RN, AOCNS

Clinical Nurse Specialists

Mark Monsour, MD

Urologist

Denise Nichols, MSW, LISW-S

Medical Social Worker

James Ouellette, DO

Surgical Oncologist

Jeanne Ponziani, MSA, RN, NE-BC

**Director of Clinical Operations** 

Joann Ringer

COO, Miami Valley Hospital South

Jose Rodriguez, MD

Thoracic Cardiovascular Surgery

Melissa Roelle, MD

Surgical Oncologists, Medical Director High Risk Breast Cancer Center

Julie Sawyer, MD, CGC

Genetic Counselor,

High Risk Breast Cancer Center

Carol Stadler, PharmD, RPh

Clinical Pharmacist

Hematology and Oncology

Burhan Yanes, MD

Medical Oncologist

#### **Upper Valley Medical Center**

Ronald Setzkorn, MD, Chair

Radiation Oncology

Dan Bailev, MD

Chief Medical Officer

Ronald Chiu, MD

Pathologist

**Debbie Coons** 

Social Services

Jim Dabbelt, CTR, RHIT- CTR

Cancer Registry Quality Coordinator

Jill Demmitt

Palliative Care

Jim Frost, MD

Diagnostic Radiologist

Jared Griffith, MD

Diagnostic Radiologist

Chris Grove, MD

General Surgeon

Jean Heath, RN, BSN, MA, OCN

Cancer Program Administrator, Community Outreach Director

**Beth Helke** 

Social Services

Sarah Jones, MS, RN, AOCNS, ACNS-BC

Oncology CNS/Manager, Quality Management Representative

Rajeev Kulkarni, MD

Medical Oncologist

Stewart Lowry, MD

General Surgery

Carlos Machicao, MD

Pathologist

Heather Penwell, RN

Clinical Research Representative

**Becky Rice** 

President, CEO Upper Valley Medical Center

Tarek Sabagh, MD

Cancer Liaison Physician

Pam Wilson, LSW

Social Services

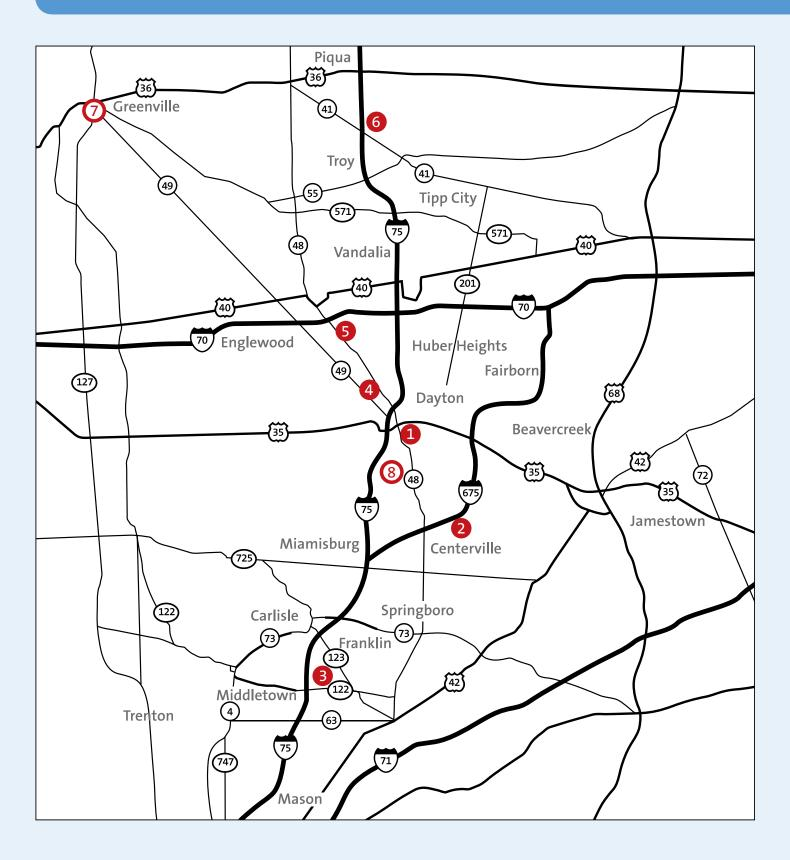
**Amy Yoder** 

Cancer Conference Coordinator

Thomas Zaugg

Pharmacy

## Premier Health offers multiple cancer centers across the region that are conveniently located for you and your family.




## Premier Health Cancer Center Locations:

- 1 Miami Valley Hospital
  One Wyoming St.
  Dayton, OH 45409
  - 2 Miami Valley Hospital South 2400 Miami Valley Dr. Centerville, OH 45459
- 3 Atrium Medical Center
  One Medical Center Dr.
  Middletown, OH 45005
- Good Samaritan Hospital Dayton 2222 Philadelphia Dr. Dayton, OH 45406
  - 5 Good Samaritan North Health Center 9000 N. Main St. Dayton, OH 45415
- Opper Valley Medical Center 3130 N. County Rd.. 25A Troy, OH 45373
- Wayne Cancer Center\* 1111 Sweitzer Street Greenville, OH 45331
- 8 Greater Dayton Cancer Center\* 3120 Governor's Place Blvd. Kettering, OH 45409

\*joint venture with Premier Health

premierhealth.com/cancer





110 N. Main St. Dayton, OH 45402

premierhealth.com/cancer